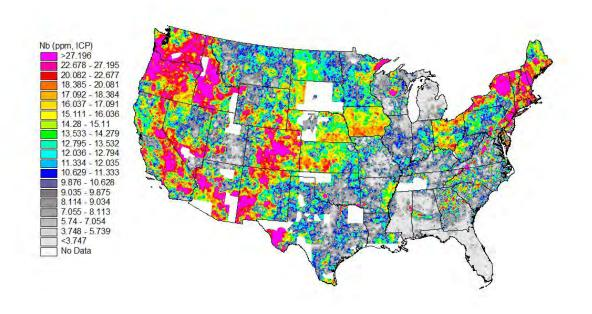
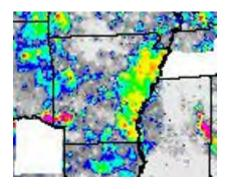
Niobium (Nb) ICP40





This is a data field of type double

Category: Analyses by ICP/Acid dissolution

Description: Nb (ppm); Nb (ppm) by Inductively Coupled Plasma Spectrometry

after acid dissolution Negative values indicate a measurement below

detection limit. Origin: USGS. Further documentation is at

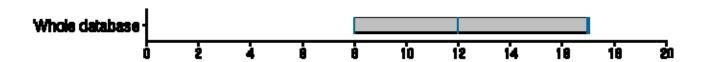
http://www-tin.er.usgs.gov/geochem/doc/analysis.htm . Data quality

for this analytical method for this element is good. Dissolution

problems possible.

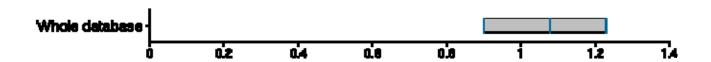
Completeness and rank statistics:

Area	Count	Empty	Distinct	Minimum	25th %	Median	75th %	Maximum
Whole database	75423	5910	147	2	8	12	17	468



A box-and-whisker plot shows, for each selected area, the minimum and maximum values as "whiskers", lines extending outward from the "box" formed by the 25th and 75th percentile values. The median is shown by a vertical line in the box. The data from the selected areas are shown both separately and combined, along with the database as a whole. Whiskers are not shown for the box depicting the whole database.

Same data, log-transformed (base 10):



Accessibility FOIA Privacy Policies and Notices

TAKE PRIDE USA.gov

U.S. Department of the Interior | U.S. Geological Survey

URL: http://tin.er.usgs.gov/geochem/describe.php?fieldname=NB_ICP40

Page Contact Information: pschweitzer@usgs.gov Page Last modified: 10:04 on 09-Jan-2008

Compiled by AGS from USGS data, August, 2008